



#### WITH PHYSIOLOGY

FIFTH EDITION



### Colleen Belk

University of Minnesota-Duluth

# Virginia Borden Maier

St. John Fisher College



Senior Acquisitions Editor: Star MacKenzie Project Manager: Mae Lum Program Manager: Leata Holloway Development Editor: Leata Holloway Editorial Assistant: Maja Sidzinska Development Director: Ginnie Simione Jutson Program Management Team Lead: Michael Early Project Management Team Lead: David Zielonka Production Management: Lumina Datamatics, Inc. Copyeditor: Lumina Datamatics, Inc. Compositor: Lumina Datamatics, Inc. Design Manager: Mark Ong Interior Designer: Integra Cover Designer: Richard Leeds, BigWig Design Illustrators: Imagineering

Rights & Permissions Project Manager: Donna Kalal Rights & Permissions Management: Lumina Datamatics, Inc. Photo Researcher: Lumina Datamatics, Inc. Manufacturing Buyer: Stacey Weinberger Executive Marketing Manager: Lauren Harp Cover Photo Credit: Skull: Gianluca Fabrizio/ Moment Open/Getty Images; Genetic research: Pgiam/E+/Getty Images; Acrospaera radiolarian: Steve Gschmeissner/Science Photo Library; TeguhSantosa/Moment/Getty Images; Jeff Rotman/ Stockbyte/Getty Images; MedicalRF/Corbis; Matt Walford/Cultura/Corbis; Kennan Ward/Corbis

Copyright ©2016, 2013, 2010 Pearson Education, Inc. All Rights Reserved. Printed in the United States of America. This publication is protected by copyright, and permission should be obtained from the publisher prior to any prohibited reproduction, storage in a retrieval system, or transmission in any form or by any means, electronic, mechanical, photocopying, recording, or otherwise. For information regarding permissions, request forms and the appropriate contacts within the Pearson Education Global Rights & Permissions department, please visit www.pearsoned.com/permissions/.

Acknowledgements of third-party content appear on C-1, which constitutes an extension of this copyright page.

PEARSON, ALWAYS LEARNING, and MasteringBiology are exclusive trademarks in the U.S. and/or other countries owned by Pearson Education, Inc. or its affiliates.

Unless otherwise indicated herein, any third-party trademarks that may appear in this work are the property of their respective owners and any references to third-party trademarks, logos or other trade dress are for demonstrative or descriptive purposes only. Such references are not intended to imply any sponsorship, endorsement, authorization, or promotion of Pearson's products by the owners of such marks, or any relationship between the owner and Pearson Education, Inc. or its affiliates, authors, licensees or distributors.

#### Library of Congress Cataloging-in-Publication Data

Belk, Colleen M.

Biology : science for life, with physiology / Colleen Belk, University of Minnesota-Duluth, Virginia Borden Maier, St. John Fisher College. — Fifth edition.

pages cm Includes index. ISBN 978-0-321-92221-2 — ISBN 0-321-92221-2 1. Biology. 2. Physiology. I. Maier, Virginia Borden. II. Title. QH307.2.B43 2014b 570—dc23

2014038059

1 2 3 4 5 6 7 8 9 10-V311-18 17 16 15 14

 Student Edition ISBN-13: 978-0-321-92221-2

 Student Edition ISBN-10:
 0-321-92221-2

 A la Carte Edition ISBN-13: 978-0-133-92276-9

 A la Carte Edition ISBN-10:
 0-133-92276-6



www.pearsonhighered.com

# **About the Authors**



**Colleen Belk** and **Virginia Borden Maier** collaborated on teaching biology to non-majors for over a decade at the University of Minnesota–Duluth. This collaboration has continued for an additional decade through Virginia's move to St. John Fisher College in Rochester, New York, and has been enhanced by their differing but complementary areas of expertise. In addition to the non-majors course, Colleen Belk teaches general biology for majors, genetics, cell biology, and molecular biology courses. Virginia Borden Maier teaches general biology for majors, evolutionary biology, zoology, plant biology, ecology, and conservation biology courses.

After several somewhat painful attempts at teaching the breadth of biology to non-majors in a single semester, the two authors came to the conclusion that they needed to find a better way. They realized that their students were more engaged when they understood how biology directly affected their lives. Colleen and Virginia began to structure their lectures around stories they knew would interest students. When they began letting the story drive the science, they immediately noticed a difference in student engagement and willingness to work harder at learning biology. Not only has this approach increased student understanding, but it has also increased the authors' enjoyment in teaching the course—presenting students with fascinating stories infused with biological concepts is simply a lot more fun.

# Preface

## To the Student

Is it acceptable to clone humans? When does human life begin? What should be done about our warming planet? Who owns living organisms? What are our responsibilities toward endangered species? Having taught this course for nearly 40 combined years, we understand that no amount of knowledge alone will provide satisfactory answers to these questions. Addressing them requires the development of a scientific literacy that surpasses the rote memorization of facts. To make decisions that are individually, socially, and ecologically responsible, you must not only understand some fundamental principles of biology but also be able to use this knowledge as a tool to help you analyze ethical and moral issues involving biology. This is the aim of this textbook.

To help you understand biology and apply your knowledge to an ever-expanding suite of issues, we have structured each chapter of *Biology: Science for Life* around a compelling story in which biology plays an integral role. Through the story you not only will learn the relevant biological principles but also will see how science can be used to help answer complex questions. As you learn to apply the strategies modeled by the text, you will also be developing your critical thinking skills.

Even though you may not be planning to be a practicing biologist, well-developed critical thinking skills will enable you to make better decisions about issues that affect your own life and form well-reasoned, fact-based opinions about personal, social, and ecological issues.

### To the Instructor

You are probably all too aware that teaching non-majors students is very different from teaching biology majors. You know that most of these students will never take another formal science course; therefore, your course may be the last chance for these students to appreciate how biology is woven throughout the fabric of their lives and to develop a deep understanding of the process of science. You recognize the importance of engaging nonmajors because you know that these students will one day be voting on issues of scientific importance, holding positions of power in the community, serving on juries, and making health care decisions for themselves and their families. This text is designed to help you reach your goals. By now, most non-majors biology instructors are aware that this book differs from other books in that we use a compelling storyline woven throughout the entire chapter to garner student interest. Once we draw students in, we keep them engaged by returning to the storyline again and again until the end of the chapter, when students should be able to form their own data-driven opinions about each topic. Storylines are skillfully crafted to allow the same depth and breadth of coverage as any non-majors biology text.

Our experience has taught us that students will not remember as many facts as we hope they will, but they can and do remember how to apply the scientific method to novel questions involving biology, and they can retain a strong appreciation for how science differs from other methods of understanding the world. To ensure our students leave our course with the ability to critically evaluate information they may come across, this text focuses heavily on process of science, providing opportunities for students to practice applying the scientific method and analyze data at every opportunity.

### New to the Fifth Edition

The positive feedback obtained in previous editions assured us that presenting science alongside a story works for students and instructors alike. In the fifth edition, we have added two new features and several reorganized chapters. We also updated storylines and continued to improve popular features from previous editions as well as our supplements.

# New Features: Working with Data and Sounds Right, But Is It?

In this edition, we have added new **Working with Data** questions to select figures within each chapter. Students are asked questions that guide them in how to carefully and critically analyze and interpret data in graphical, tabular, or written form. Each chapter contains at least one of these critical data analysis questions. In Chapter 6, for example, students are asked to evaluate a graph showing the cancer risks associated with smoking.

A new end-of-chapter feature, **Sounds Right**, **But Is It?**, addresses common misconceptions we know that our own students often have. In Chapter 4, for example, the misconception deals with whether use of laxatives can cause permanent weight loss. To help students identify and discard such misconceptions, the description of the misconception is followed by guided inquiry questions, which lead students through a careful analysis of the reliability of the misconception, using the biological concepts from the chapter covered.

# Updated Physiology Coverage and New Chapter

Content in physiology chapters has been significantly reorganized to address concerns from instructors that too much material was covered in too few chapters; what was once covered in two chapters is now spread over three. **Chapter 17** now focuses only on tissues and organs, while the new **Chapter 18** uses a discussion of the biology of the digestive and urinary systems as a way to help students understand the biological and safety consequences of binge drinking.

### **Revised Unit One Coverage**

Because we have found that our students need more practice analyzing pseudoscientific information they come across, we are using **Chapter 2** of the book to build on Chapter 1's introduction to the scientific method. There, students will use their newly acquired skills to learn about life and evolution in analyzing whether zombies as they are portrayed in popular culture are "alive" and whether humans are evolutionarily progressing to become higher beings. They will learn basic biochemistry while determining whether the Bermuda Triangle is a site of massive ship and plane disappearances, whether ingesting sugar causes hyperactivity, and whether tryptophan in turkey does make people tired.

### **Updated Storylines**

Our chapter on cellular respiration and body weight (**Chapter 4**) incorporates new meta-data showing that being underweight is less healthy than being overweight and the health consequences of being overweight start at higher weights than once thought. Our chapter on global warming and photosynthesis (**Chapter 5**) is updated to reflect the continued global changes resulting from this process. The cell division chapter (**Chapter 6**) helps students understand the biology of differently acquired cancers using the examples of the very public battles fought by celebrities like Angelina Jolie. The protein synthesis chapter (**Chapter 9**) has been updated to reflect current developments in pet and human cloning as well as so-called genetic pharming practices.

Our review of biological diversity (**Chapter 13**) now examines the question of humanity's supposed superiority over other species. The skeletal, endocrine, and muscular system coverage (**Chapter 21**) revolves around the 2014 inclusion of women's ski jumping as an Olympic sport for the first time, and the chapter on the nervous system has been revised to focus on the phenomenon of students sharing non-prescribed ADD meds with each other (**Chapter 23**).

### **Improved Pedagogy**

With the previous editions, we focused on improving flexibility for instructors via **A Closer Look** chapter subsections; these are now streamlined and better identified within the text. Our popular **Roots to Remember** feature that helps students build their scientific vocabulary is now integrated into the chapter itself; students can find definitions for these terms as they occur. Features that help students assess their understanding within the chapter—**Stop and Stretch** and **Visualize This** questions—have been expanded and updated in nearly every chapter. Many **Savvy Reader** essays, found in every chapter and meant to develop students as better consumers of popular media, have been updated as well.

### Supplements and Media

For the fifth edition, we've undertaken a significant revision and updating of the complete supplements package. Judi Roux EdD, a talented college instructor with years of classroom experience in non-majors biology and colleague of Colleen Belk at the University of Minnesota, Duluth, has undertaken authoring these innovative new items. We think you will find that the supplements she developed are brimming with ideas for how to reach this particular population of students. In addition to a completely revamped Instructor's Manual (for use in traditional lectures as well as flipped classrooms) and a test bank, we also provide slides, animation, and videos to enrich instruction efforts. Available online, the Biology: Science for Life with Physiology resources are easy to navigate and support a variety of learning and teaching styles. Judi Roux authored not only the Instructor Guide, MasteringBiology Quiz and Test Items, but the PowerPoint lectures as well.

New features in MasteringBiology include interactive concept maps and Working with Data exercises for each chapter. And our **Learning Outcomes** continue to provide support to students and instructors by organizing the chapter summary and tagging questions and activities within MasteringBiology and other ancillary material.

We believe you will find that the design and format of this text and its supplements will help you meet the challenge of helping students both succeed in your course and develop science skills—for life.

We look forward to learning about your experience with *Biology: Science for Life with Physiology*, *Fifth Edition*.

# Compelling Stories Highlight the Relevance of Biology to Everyday Life

Each chapter weaves a compelling story based on a current issue or hot topic that presents, explains, and demystifies biological concepts, examples, and applications.

### CHAPTER **18** Binge Drinking



A student is turning 21.

18.1 The Digestive System 416 Mechanical and Chemical Breakdown of Food Absorption of Digested Food Regulation of Digestive Secretions 18.2 Removing Toxins from the Body: The Urinary System 420 Kidney Structure and Function Engaging Safely with Alcohol savvy reader Sexual Assault on College Campuses 425 SOUNDS RIGHT, BUT IS IT? 426

### UPDATED!

**Six thoroughly revised storylines** have been added to the Fifth Edition to highlight the relevance of biology concepts to everyday life, along with one entirely new storyline:

- Chapter 2: Science Fiction, Bad Science, and Pseudoscience
- Chapter 4: Body Weight and Health
- Chapter 13: The Greatest Species on Earth?
- NEW CHAPTER! Chapter 18: Binge Drinking\*
- Chapter 19: Clearing the Air\*
- Chapter 21: Human Sex Differences\*
- Chapter 23: Study Drugs\*

\* Chapters 17–25 are included in the expanded version of the text that includes coverage of animal and plant anatomy and physiology.

# MasteringBiology<sup>®</sup>

**NEW! Storyline PPTs** help instructors incorporate the stories into their lectures with videos and pre-made lectures.

### The Digestive and Urinary Systems

It's Saturday night and Malik is hosting a surprise party to celebrate the 21st birthday of his friend Lin. Lin is several years younger than Malik. She lived with Malik's family, sharing a room with his younger sister, for 2 years when she was a high school exchange student. Now an international student attending college in the United States. Lin has had almost no experience with alcohol. Malik knows that Lin is eagerly anticipating this birthday and that she is planning to drink at least a little alcohol. Because he feels as protective of Lin as he does his little sister. Malik wants to help Lin learn how to enjoy the benefits of alcohol consumption while limiting the negative consequences that can also occur.



Malik is worried about his friend Lin.



He does not want her alcohol consumption to place her at risk of overdose ...

Some of Malik's concerns about negative consequences are based on situations he has witnessed and others on information he came across while writing a paper on alcohol abuse for a health class he took last semester.

A student who lived on Malik's dorm floor freshman year broke his ankle when he tripped while running from the police to avoid an underage consumption ticket. His chemistry lab partner broke her nose when she was riding with an intoxicated driver whose car hit a tree on a snowcovered road. While working on the paper for his health class, he came across a government website that indicated over 30,000 students required medical treatment for alcohol poisoning last year and he does not want this to happen to Lin. He also worries about the high rate of sexual assault on college campuses. He does not want Lin to become one of the 20% of female students who will be sexually assaulted while in college.

Malik wants to develop a plan for convincing Lin, a pre-med biology major, that drinking too much is bad for her body, an argument he thinks she may find credible. Because he has heard that eating food before drinking might help absorb some of the alcohol and that alcohol consumption causes dehydration, he plans to focus his efforts on the effects of drinking on the digestive and urinary systems.



... or jeopardize her safety.

# NEW!

Chapter 18\* covers the digestive and urinary systems, which were previously part of the chapters on the cardiovascular and respiratory systems. This new chapter presents this material in a more manageable format for instructors and students.

wastes including urea and various ions. During urine **excretion**, urine leaves the kidneys and flows to the bladder.

spends more time in the digestive tract than normal and this increased exposure to digestive enzymes can cause diarrhea. Malik has heard that it is good to eat a large meal before drinking. This is because the presence of food in the stomach causes the pyloric sphincter to remain closed. Since the stomach does not absorb alcohol as readily as the small intestine, preventing the alcohol from reaching the small intestine can slow the rate at which it reaches the blood stream. Therefore, Malik plans to take Lin out to eat before the birthday party.

Many of the digestive enzymes used in the small intestine are produced by an organ called the **pancreas**. Secretions from the pancreas neutralize stomach

and alcohol is broken down and absorbed across the intestinal wall and into

the bloodstream. When alcohol relaxes muscles involved with peristalsis, food

The story is revisited throughout the chapter. In these examples, the story narrative provides an opportunity for students to learn about the digestive system as they follow a student's experience with binge drinking.

Alcohol is a diuretic, which means that it promotes the formation of urine and increases the volume of urine that is released from the bladder, a process called **micturation**. Coupling the increased volume of urine produced with the deadening of awareness of the need to urinate that goes with intoxication can result in a very full bladder. Even though micturition is typically under conscious control, an intoxicated person that passes out before emptying the bladder may end up urinating on himself. In this case, the body overrides the conscious control of micturition to prevent a potentially lethal bladder rupture.

Alcohol is a depressant, slowing down brain function and altering perceptions, reflexes and balance, and causing slurred speech. In an attempt to prevent the depressant effects of intoxication, some of Malik's friends mix alcohol with energy drinks. Malik will recommend to Lin that she does not do this because Lin should develop an awareness of when to stop drinking. This is harder to do if the depressant effects of intoxication are, in part, masked by the stimulant effects of the energy drink.

In addition to managing wastes, the urinary system also plays an important role in regulating blood volume, acidity, and salt balance. The kidneys regulate

# Learn and Practice Science and Literacy Skills

Building upon the popular features of previous editions, the Fifth Edition of *Biology: Science for Life* helps students develop scientific thinking skills for a lifetime of critically evaluating scientific—and pseudoscientific—

#### NEW!

**Sounds Right, But Is It?** activities are located at the end of each chapter and challenge students to answer a series of questions that address common biology-related misconceptions.

### SOUNDS RIGHT BUT IS IT?

A couple with two boys is considering having another child. While they are grateful to be fertile and to have had two healthy boys, they do think it would be fun to have a girl. In investigating their odds, they came across some data on sitships, or groups of siblings with the same parents. The study they saw showed that three-fourths of sitships of three contain members of both genders versus containing all boys or all girls. The couple now believes that their next child will very likely be a girl.

If a couple has two boys, the odds are higher than normal that their next child will be a girl.

- The probabilities of independent events, that is, events not affected by previous events, are multiplied to determine their combined probability. For example, when you flip a coin twice, the outcome of the second flip is independent of the outcome of the first flip. Therefore, the likelihood of flipping heads twice is one-half times one-half or one-fourth. What is the likelihood of flipping heads three times in a row?
- Each fertilization of an egg by a sperm is an independent event. What is the probability that a couple will have three boys in a row?
- 3. The total probabilities of related independent events equal one. This means that

the probability that a couple with three kids will have some outcome aside from three boys is seven-eighths. Describe, in terms of gender, what those sibships could contain.

- 4. While it is true that in sibships with three children seven-eighths would have at least one girl, how is looking at all the possible sibships that could be produced when there are three children different than the scenario outlined above?
- Consider your answers to questions 1–4 and explain why the original statement bolded above sounds right, but isn't.

Sounds right, but it isn't.

#### Sounds Right, But Is It? misconceptions include:

- "If a product is clinically proven to do what it advertises, that means it will work for you." —Chapter 1
- "The use of tanning beds is not only safe, it improves health." —Chapter 6
- "If a couple has two boys, the odds are higher than normal that their next child will be a girl." —Chapter 8
- "The human eye is too complex to have evolved by chance from nothing." —Chapter 11
- "There is always a chance that a brain-dead person will make a full recovery." —Chapter 17\*
- "The number of vaccinations given to modern children is too much for the average immune system to handle."
   —Chapter 20\*
- ...and more!

# **MasteringBiology**®

**NEW! Sounds Right, But Is It?** questions in the text are also available for in-class activities using Learning Catalytics.

\* Chapters 17–25 are included in the expanded version of the text that includes coverage of animal and plant anatomy and physiology.

## savvy reader

Labeling GMOs

Savvy Reader activities in each chapter investigate a short excerpt from a variety of current news sources relating to discussions in the main chapter narrative. Critical thinking questions help students evaluate scientific information and data presented in the media. The following was excerpted from the GMO FREE NY (http://gmofreeny.net/ thecaseforgmolabeling.html) website dated 2014 that makes the case for labeling genetically modified foods. No author of this essay is named.


"Genetic modification (GM; also called genetic engineering or GE) is biotechnology used to create new varieties of plants and animals that exhibit traits found in unrelated species, such as bacteria and viruses."

The author then points out that many countries do have laws requiring the labeling of GMO foods, and goes on to say, "Americans have been eating GMOs without their knowledge or consent since 1996. We are the ultimate guinea pigs."

- The author chose to focus on modifications involving the transfer of genes from bacteria and viruses to crop foods instead of the transfer of a gene from one crop food to another. Why do you think the author focused on bacteria and viruses instead of other kinds of organisms?
- Assume a food was modified with bacterial or viral DNA. What happens to the DNA of that, or any, food after it is ingested: Is it used to produce bacterial and viral proteins or is it broken down?
- 3. If you read the entire essay, you would find that the author focuses only on the potential negative outcomes of producing and ingesting GMOs. For example, consider the suggestion above that humans ingesting unlabeled GMOs are being treated like guinea pigs. If the author had softened his or her argument by stating that crops engineered to be more nutritious have not lived up to the initial hype surrounding them, or that the benefits of these crops may not outweigh the risks, would his or her argument for labeling foods seem more credible to you? Why or why not?

4. An opinion piece does not have the same requirements for presenting substantiating evidence as a conventional news story. In this piece, the author uses strong language, often punctuates sentences with exclamation points, does not present alternate opinions, and possibly overstates conclusions in an attempt to convince you that GM foods should be labeled as such. Did this strategy work on you, or would a more balanced approach have been more likely to get you to agree with his or her opinion?

urae. http://gmotewary.net/thecase/lorgmolabeling.html 💼



# **MasteringBiology**®

### NEW! Savvy Reader: Evaluating Sources activities

ask students to examine a website, article, or video with a critical eye on the sources and methods used to convey information.

# **Engage with Data** and Visual Information

The hallmark illustration style of previous editions has been enhanced in the Fifth Edition with new pedagogy to help students interpret data and other visual information.

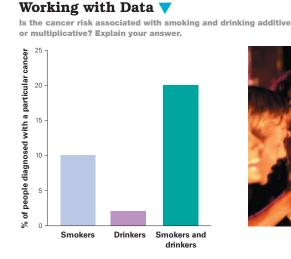





FIGURE 6.2 Alcohol and tobacco are synergists. Smoking cigarettes while drinking is an unhealthy practice.



### NEW! Working with Data

questions have been added to the figure legends of selected graphs, tables, or figures, and challenge students to closely interpret the data.

### **MasteringBiology**<sup>®</sup>

**NEW! Working with Data** assignments are available for each chapter and ask students to analyze and apply their knowledge of biology to a graph or a set of data.

#### Visualize This

Evaporation occurs when molecules at the surface of a liquid "escape" into a gaseous phase. Where would most of these escaped molecules appear on this figure and why?

#### ecules ape" would ules ? Heat is absorbed. Heat is released. Heat is released. Hydrogen bonds in liquid water. Hydrogen bonds break but water remains liquid.

#### Visualize This

Based only on structures shown in this figure, can you guess which parts of the virus are most likely to help it attach to a cell?

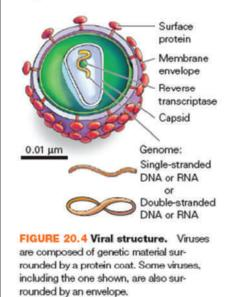
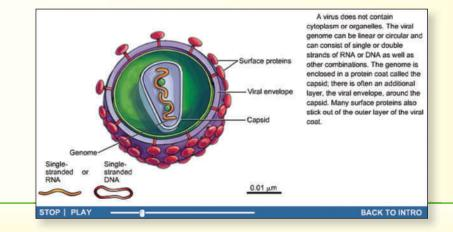


FIGURE 5.3 Hydrogen bonding in water. Hydrogen bonds break as they absorb heat and reform as water releases heat.

# EXPANDED!

**Visualize This** questions within selected figure legends encourage students to look more closely at figures to more fully understand their content.



MasteringBiology®

**Narrated Animations** of selected figures from the text can be assigned in MasteringBiology as activities with assessment questions that include answerspecific feedback and hints.

# Tools to Learn and Visualize Key Concepts

Colleen Belk and Virginia Borden Maier incorporate many classroomtested teaching techniques into the Fifth Edition prose and illustrations, making it easier for students to learn and remember unfamiliar

# The Process of Evolution Generally, the word evolution means "change," and the process of evolution reflects this definition as it applies to populations of organisms. A biological population is a group of individuals of the same species that is somewhat independent of other groups, often isolated from them by geography. Biological evolution, then, is a change in the characteristics of a biological population that occurs over the course of generations. The changes in populations that are considered evolutionary are those that are passed from parent to offspring via genes.

### NEW!

**Roots to Remember** references have been added in context within chapter discussions to help students learn the language of biology using word roots.

A Roots to Remember summary is also provided at the end of each chapter for quick reference.

#### **Roots to Remember**

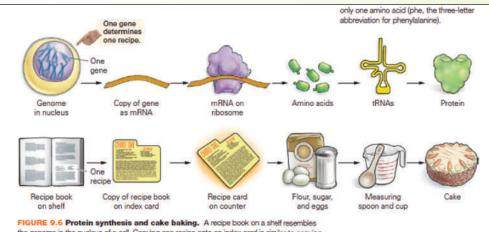
These roots come from Greek or Latin and will help you decode the meaning of words:

evol- means to unroll. Chapter term: evolution			
homini-	means human-like. Chapter terms: hominid, hominin		
homolog-	molog- indicates similar or shared origin; from a word meaning "in agreement." Chapter terms: homologous, homology		
macro-	means large scale. Chapter term: macroevolution		
-metric	means to measure. Chapter term: radiometric		
micro-	means extremely small. Chapter term: microevolution		
radio- is the combining form of radiation. Chapter te radiometric			

	1. The root evals means to unrol.
	2. The root hemolog: means human-like.
	3. The root Assessment in agreement or from a shared origin.
	4. The root radies refers to radiation.
	5.The root whether means to measure.
	C reast
Submit	My Answers Give Up

# **MasteringBiology**<sup>®</sup>

Roots to Remember coaching activities provide a fun, interactive way to learn word roots.



Provide 9.0 Protein synthesis and cake baking. A recipe clock on a sherr esemples the genome in the nucleus of a cell. Copying one recipe onto an index card is similar to copying the gene to produce mRNA. The recipe card is placed on the kitchen counter, and the mRNA is placed on the ribosome. The ingredients for a cake are flour, sugar, butter, milk, and eggs. The ingredients to make a protein are various amino acids. The ingredients are measured in measuring spoons and cups (IRINAs) that are dedicated to one specific ingredient. The measuring spoons and cups bring the ingredients to the kitchen counter. The ingredients (amino acids) are always added according to the instructions specified by the original recipe (gene). Unique Visual Analogies compare abstract science with familiar objects and experiences to help students grasp complex biology concepts.

TABLE 7.2 To what extent is IQ heritable? A summary of various estimates of IQ heritability, their shortcomings, and the problems with using them to understand the role of genes in determining an individual's potential intelligence.

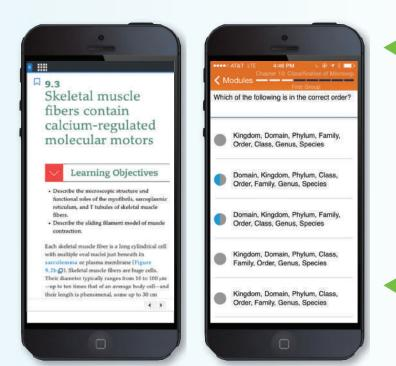
Method of Measurement	Estimated Percent- age of Phenotype Determined by Genes	Warnings When Interpreting This Result	Warnings That Apply to All Measurements of Heritability
Correlation between parents' IQ and children's IQ and children's IQ in a population	42%	When parents and children live together, a correlation can't rule out environmental influence.	<ul> <li>Heritability values are specific to the popula-</li> </ul>
Natural experiment comparing IQ in pairs of identical twins versus nonidentical twins	5296	Because identical twins are treated as more alike than nonidentical twins the heritability value could be an overestimate.	tions for which they were measured. High heritability for a trait does not mean that the trait will not re- spond to a change in the environment. Heritability is a measure
Natural experiment comparing IQ of identical twins raised apart versus nonidenti- cal twins raised apart	72%	Small sample size may skew results.	of a population, not an individual.

#### Illustrated Tables

organize information in one place and provide easy visual references to compare and contrast.

# Support For Your Students Anytime, Anywhere

#### BEFORE **MasteringBiology**<sup>®</sup> CLASS Pre-lecture Assignments is an online homework. tutorial, and assessment program that helps you quickly Mastering master biology concepts and skills. Continuously **Self-paced tutorials** Adaptive DURING Quizzing, and Testing provide immediate Catalytics, Mastering CLASS Media wrong-answer feedback AFTER and hints to help CLASS keep you on track to



succeed in the course.

# **BEFORE CLASS**

### NEW!

**eText 2.0** Allow your students to access their text anytime, anywhere.

- Now available on Smartphones and Tablets.
- Seamlessly integrated digital and media resources.
- Fully accessible (screen-reader ready).
- Configurable reading settings, including resizable type and night reading mode.
- Instructor and student note-taking, highlighting, bookmarking and search.

### NEW!

**Dynamic Study Modules** help students acquire, retain, and recall information faster and more efficiently than ever before. These convenient practice questions and detailed review explanations can be accessed using a smartphone, tablet, or computer.

**Dynamic Study Modules** 

### **DURING CLASS**

### NEW!

Learning Catalytics is an assessment and classroom activity system that works with any web-enabled device and facilitates collaboration with your classmates. Your MasteringBiology subscription with eText includes access to Learning Catalytics.

	GUAC <sup>A</sup>	AC
nage copyrigh Vhat sequence xpect to see IN .ist sequence I A. GTACA	of nucleotide THE BOX in	s would you the image?
B. GUACA		
C. CAUGU		
D. CATGT		



### NEW!

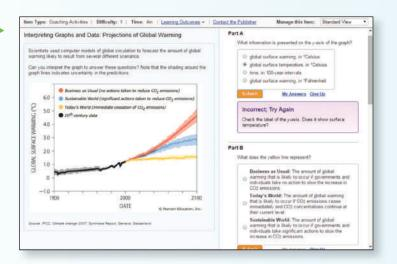
#### **Everyday Biology Videos**

briefly explore interesting and relevant biology topics that relate to concepts in the course. These 20 videos, produced by the BBC, can be shown in class or assigned as homework in MasteringBiology.

### **AFTER CLASS**

A wide range of question types and activities are available for homework assignments, including the following NEW assignment options for the Fifth Edition:

- Interactive Storyline Activities tie the storyline of the chapter to key science concepts.
- Working with Data questions require you to analyze and apply your knowledge of biology to a graph or set of data.
- Savvy Reader Evaluating Media activities challenge you to evaluate various information from websites, articles, and videos.



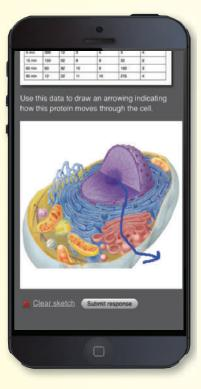
# New Resources for Flipped Classrooms and More

New resources save valuable time both during course prep and during class.

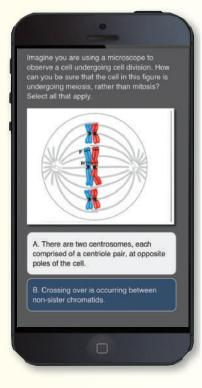
#### NEW!

**Learning Catalytics** is a "bring your own device" assessment and classroom activity system that expands the possibilities for student engagement. Using Learning Catalytics, instructors can deliver a wide range of auto-gradable or open-ended questions that test content knowledge and build critical thinking skills. Eighteen different answer types provide great flexibility, including:

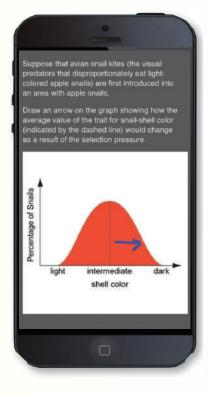
#### **SKETCH/DIRECTION**



### MANY CHOICE



### REGION



MasteringBiology<sup>®</sup>

MasteringBiology users may select from Pearson's library of Learning Catalytics questions, including two **NEW** types of questions developed from the **Stop and Stretch** and **Sounds Right, But Is It?** questions in the Fifth Edition of *Biology: Science for Life.* 

#### NEW!

"Flipped Classroom" Instructor's Manual includes many activities that have been tested by Colleen Belk, Virginia Borden Maier, and their colleagues in their own classes. Each text chapter is supplemented with a selection of in-class activities, suggestions for student "pre-work" outside of class, media references, and more. In addition, teaching tip videos by the authors are available in MasteringBiology.



#### Lecture Activity 6.5: Meiosis Walk

Estimated Time to Complete: 15-20 minut

Introduction: This activity will engage students in acting out the events of meiosis. Each student will play the role of a sister chromatid. The students will act out the motions of the chromosomes during both metotic divisions, ultimately producing four daughter cells with unique collections of chromosomes. This activity reinforces the mechanics of meiotic division.

#### Material

Arm bands or bandanas. You will need 16 total, four each of four different colors.

#### Procedures

You will need 16 students to simulate meiosis in a cell having four pairs of chromosomes. If you wish (and if you have the space), you can modify this activity to accommodate a larger number of students, but it doesn't work well with fewer than 16. (If you have fewer than 16 students you can use pop bead chromosomes and have the students use these to simulate meiosis in small groups.) Students who are watching should be able to see the process (they can encircle the area in which the "chromosomes" will be moving), and they typically enjoy the simulation.

- Give each participant an arm band or a bandana; those having the same color should find each
  other and pair up. Members of a pair will link arms to represent isister chromatids linked by a
  centromere (the linked arms). Ideally, each foursome will include two men and two women: The
  two men would link arms to represent a paternal chromosome, and the two women to represent
  the maternal chromosome.
- Once you have eight chromosomes (four pairs of homologues), begin the simulation as follows: Have the linked pairs cluster in the middle of the room, representing the nucleus. They can wander around, with homologus pairs not spending any more time near each other than near other chromosomes.
- 3. Designate a line to serve as the equator of the cell, and two points to serve as poles.

#### 2.1 A Definition of Life

#### Living Humans

- Grow
- Move
- Reproduce and pass genetic information to offspring
- Respond to external stimuli
- Metabolize
- Maintain homeostasis

#### Zombies

- do not grow from child to adult
- can move; hindered by injuries
- do not produce offspring; do not pass genetic information
- respond to limited stimuli
- do not metabolize human flesh for nourishment
- limited homeostatic abilities do not promote healing

### NEW!

**Storyline PPTs** for instructors allow easy integration of the stories into lecture. The PPT presentations include integrated story examples and video launcher segments to engage students.

# **MasteringBiology**®

These valuable resources are available to adopting instructors and can be downloaded from the Instructor Resources area of MasteringBiology.

# Acknowledgments

## Reviewers

Each chapter of this book was thoroughly reviewed several times as it moved through the development process. Reviewers were chosen on the basis of their demonstrated talent and dedication in the classroom. Many of these reviewers are already trying various approaches to actively engage students in lectures and to raise the scientific literacy and critical thinking skills among their students. Their passion for teaching and commitment to their students were evident throughout this process. These devoted individuals scrupulously checked each chapter for scientific accuracy, readability, and coverage level.

All of these reviewers provided thoughtful, insightful feedback, which improved the text significantly. Their efforts reflect their deep commitment to teaching nonmajors and improving the scientific literacy of all students. We are very thankful for their contributions.

### **Reviewers of the Fifth Edition**

Joseph Ahlander Northeastern State University Josephine Arogyasami Southern Virginia University Veronica Barr Heartland Community College Kelly Barry Southern Illinois State University Katrinka Bartush University of North Texas Drew Benson Georgia Gwinnett College Wendy Birky California State University, Northridge Anne Bower Philadelphia University Jamie Burchill California State University, Northridge Rebecca Burton Alverno College David Byres Florida State College, Jacksonville Cassandra Cantrell Western Kentucky University Michelle Cawthorn Georgia Southern University Reggie Cobb Nash Community College Angela Costanzo Hawaii Pacific University James B. Courtright Marquette University Richard Cowart Coastal Bend Community College Melissa Deadmond Truckee Meadows Community College Tcherina Duncombe Palm Beach Community College Donna Ewing McLellan Community College Michele Finn Monroe Community College Barbara Frank Idaho State University Janet Gaston Troy University Richard Gill Brigham Young University Rebekka Gougis Illinois State University Tamar Goulet University of Mississippi Eileen Gregory Rollins College

Jay Hatch University of Minnesota Jay Hodgson Armstrong Atlantic State University Staci Johnson Southern Wesleyan University Trey Kidd University of Missouri, St. Louis Sarah Krajewski Grand Rapids Community College Lorraine Leiser Southeast Community College Linda Moore Georgia Military College Alex Olvido University of North Georgia Jennifer O'Malley Saint Charles Community College Brent Palmer University of Kentucky Murali Panen Luzerne County Community College Monica Parker Florida State College Shelly Penrod Lonestar College Krista Peppers University of Central Arkansas Anne-Marie Prouty Sam Houston State University Yelena Rudayeva Palm Beach Community College Bill Simcik Lonestar College Indrani Sindhuvalli Florida State College, Jacksonville Jack Shurley Idaho State University Marialana Spiedel Jefferson College Brooke Stabler University of Central Oklahoma Jennifer Stovall Southcentral Kentucky Community & Technical College Sue Trammell John A Logan College Kimberly Turk Caldwell Community College Sandra Walsh The Citadel Mark Walvoord University of Oklahoma Michael Wenzel Folsom Lake College Heather Wilson-Ashworth Utah Valley University

### **Reviewers of Previous Editions**

Daryl Adams, Minnesota State University, Mankato Karen Aguirre, Clarkson University Marcia Anglin, Miami-Dade College Susan Aronica, Canisius College Mary Ashley, University of Chicago James S. Backer, Daytona Beach Community College Ellen Baker, Santa Monica College Gail F. Baker, LaGuardia Community College Neil R. Baker, The Ohio State University Andrew Baldwin, Mesa Community College Thomas Balgooyen, San Jose State University Tamatha R. Barbeau, Francis Marion University Sarah Barlow, Middle Tennessee State University Andrew M. Barton, University of Maine, Farmington Vernon Bauer, Francis Marion University Paul Beardsley, Idaho State University

Donna Becker, Northern Michigan University Tania Beliz, College of San Mateo David Belt, Penn Valley Community College Steve Berg, Winona State University Carl T. Bergstrom, University of Washington Janet Bester-Meredith, Seattle Pacific University Barry Beutler, College of Eastern Utah Donna H. Bivans, Pitt Community College Lesley Blair, Oregon State University John Blamire, City University of New York, Brooklyn College Barbara Blonder, Flagler College Susan Bornstein-Forst, Marian College Bruno Borsari, Winona State University James Botsford, New Mexico State University Robert S. Boyd, Auburn University Bryan Brendley, Gannon University Eric Brenner, New York University Peggy Brickman, University of Georgia Carol Britson, University of Mississippi Carole Browne, Wake Forest University Neil Buckley, State University of New York, Plattsburgh Stephanie Burdett, Brigham Young University Warren Burggren, University of North Texas Nancy Butler, Kutztown University Suzanne Butler, Miami-Dade Community College Wilbert Butler, Tallahassee Community College Tom Campbell, Pierce College, Los Angeles Merri Casem, California State University, Fullerton Anne Casper, Eastern Michigan University Deborah Cato, Wheaton College Peter Chabora, Queens College Bruce Chase, University of Nebraska, Omaha Thomas F. Chubb, Villanova University Gregory Clark, University of Texas, Austin Kimberly Cline-Brown, University of Northern Iowa Mary Colavito, Santa Monica College William H. Coleman, University of Hartford William F. Collins III, Stony Brook University Walter Conley, State University of New York, Potsdam Jerry L. Cook, Sam Houston State University Melanie Cook, Tyler Junior College Scott Cooper, University of Wisconsin, La Crosse Erica Corbett, Southeastern Oklahoma State University George Cornwall, University of Colorado Charles Cottingham, Frederick Community College Angela Cunningham, Baylor University Judy Dacus, Cedar Valley College Judith D'Aleo, Plymouth State University Deborah Dardis, Southeastern Louisiana University Juville Dario-Becker, Central Virginia Community College Garry Davies, University of Alaska, Anchorage Miriam del Campo, Miami-Dade Community College Judith D'Aleo, Plymouth State University Edward A. DeGrauw, Portland Community College Heather DeHart, Western Kentucky University

Miriam del Campo, Miami-Dade Community College Veronique Delesalle, Gettysburg College Lisa Delissio, Salem State College Beth De Stasio, Lawrence University Elizabeth Desy, Southwest Minnesota State University Donald Deters, Bowling Green State University Gregg Dieringer, Northwest Missouri State Diane Dixon, Southeastern Oklahoma State University Christopher Dobson, Grand Valley State University Cecile Dolan, New Hampshire Community Technical College, Manchester Matthew Douglas, Grand Rapids Community College Lee C. Drickamer, Northern Arizona University Dani DuCharme, Waubonsee Community College Susan Dunford, University of Cincinnati Stephen Ebbs, Southern Illinois University Douglas Eder, Southern Illinois University, Edwardsville Patrick J. Enderle, East Carolina University William Epperly, Robert Morris College Ana Escandon, Los Angeles Harbor College Dan Eshel, City University of New York, Brooklyn College Steve Eisenberg, Elizabethtown Community and Technical College Marirose Ethington, Genessee Community College Deborah Fahey, Wheaton College Chris Farrell, Trevecca Nazarene University Richard Firenze, Broome Community College Lynn Firestone, Brigham Young University Susan Fisher, Ohio State University Brandon L. Foster, Wake Technical Community College Richard A. Fralick, Plymouth State University Barbara Frank, Idaho State University Stewart Frankel, University of Hartford Lori Frear, Wake Technical Community College Jennifer Fritz, The University of Texas at Austin David Froelich, Austin Community College Suzanne Frucht, Northwest Missouri State University Edward Gabriel, Lycoming College Anne Galbraith, University of Wisconsin, La Crosse Patrick Galliart, North Iowa Area Community College Wendy Garrison, University of Mississippi Anthony Gaudin, Ivy Tech Community College of Indiana—Columbus/Franklin Alexandros Georgakilas, East Carolina University Robert George, University of North Carolina, Wilmington Tammy Gillespie, Eastern Arizona College Sharon Gilman, Coastal Carolina University Mac F. Given, Neumann College Bruce Goldman, University of Connecticut, Storrs Andrew Goliszek, North Carolina Agricultural and Technical State University Beatriz Gonzalez, Sante Fe Community College Eugene Goodman, University of Wisconsin, Parkside Lara Gossage, Hutchinson Community College Tamar Goulet, University of Mississippi

Becky Graham, University of West Alabama Mary Rose Grant, University of Missouri, St. Louis John Green, Nicholls State University Robert S. Greene, Niagara University Tony J. Greenfield, Southwest Minnesota State University Bruce Griffis, Kentucky State University Mark Grobner, California State University, Stanislaus Michael Groesbeck, Brigham Young University, Idaho Stanley Guffey, University of Tennessee Mark Hammer, Wayne State University Blanche Haning, North Carolina State University Robert Harms, St. Louis Community College Craig M. Hart, Louisiana State University Patricia Hauslein, St. Cloud State University Stephen Hedman, University of Minnesota, Duluth Bethany Henderson-Dean, University of Findlay Julie Hens, University of Maryland University College Peter Heywood, Brown University Julia Hinton, McNeese State University Phyllis C. Hirsh, East Los Angeles College Elizabeth Hodgson, York College of Pennsylvania Leland Holland, Pasco-Hernando Community College Jane Horlings, Saddleback Community College Margaret Horton, University of North Carolina, Greensboro Laurie Host, Harford Community College David Howard, University of Wisconsin, La Crosse Michael Hudecki, State University of New York, Buffalo Michael E. S. Hudspeth, Northern Illinois University Laura Huenneke, New Mexico State University Pamela D. Huggins, Fairmont State University Sue Hum-Musser, Western Illinois University Carol Hurney, James Madison University James Hutcheon, Georgia Southern University Anthony Ippolito, DePaul University Richard Jacobson, Laredo Community College Malcolm Jenness, New Mexico Institute of Technology Carl Johansson, Fresno City College Ron Johnston, Blinn College Thomas Jordan, Pima Community College Jann Joseph, Grand Valley State University Mary K. Kananen, Penn State University, Altoona Arnold Karpoff, University of Louisville Judy Kaufman, Monroe Community College Michael Keas, Oklahoma Baptist University Judith Kelly, Henry Ford Community College Karen Kendall-Fite, Columbia State Community College Andrew Keth, Clarion University David Kirby, American University Stacey Kiser, Lane Community College Dennis Kitz, Southern Illinois University, Edwardsville Carl Kloock, California State, Bakersfield Jennifer Knapp, Nashville State Technical Community College Loren Knapp, University of South Carolina Michael A. Kotarski, Niagara University Michelle LaBonte, Framingham State College

Phyllis Laine, Xavier University Dale Lambert, Tarrant County College Tom Langen, Clarkson University Michael L'Annunziata, Pima College Lynn Larsen, Portland Community College Mark Lavery, Oregon State University Brenda Leady, University of Toledo Mary Lehman, Longwood University Doug Levey, University of Florida Lee Likins, University of Missouri, Kansas City Abigail Littlefield, Landmark College Andrew D. Lloyd, Delaware State University Jayson Lloyd, College of Southern Idaho Suzanne Long, Monroe Community College Judy Lonsdale, Boise State University Kate Lormand, Arapahoe Community College Paul Lurquin, Washington State University Kimberly Lyle-Ippolito, Anderson University Douglas Lyng, Indiana University/Purdue University Michelle Mabry, Davis and Elkins College Stephen E. MacAvoy, American University Molly MacLean, University of Maine Charles Mallery, University of Miami Cindy Malone, California State University, Northridge Mark Manteuffel, St. Louis Community College, Flo Valley Ken Marr Green, River Community College Kathleen Marrs, Indiana University/Purdue University Roger Martin, Brigham Young University, Salt Lake Center Matthew J. Maurer, University of Virginia's College at Wise Geri Mayer, Florida Atlantic University T. D. Maze, Lander University Steve McCommas, Southern Illinois University, Edwardsville Colleen McNamara, Albuquerque Technical Vocational Institute Mary McNamara, Albuquerque Technical Vocational Institute John McWilliams, Oklahoma Baptist University Susan T. Meiers, Western Illinois University Diane Melroy, University of North Carolina, Wilmington Joseph Mendelson, Utah State University Paige A. Mettler-Cherry, Lindenwood University Debra Meuler, Cardinal Stritch University James E. Mickle, North Carolina State University Craig Milgrim, Grossmont College Hugh Miller, East Tennessee State University Jennifer Miskowski, University of Wisconsin, La Crosse Ali Mohamed, Virginia State University Stephen Molnar, Washington University James Mone, Millersville University Daniela Monk, Washington State University David Mork, Yakima Valley Community College Bertram Murray, Rutgers University Ken Nadler, Michigan State University John J. Natalini, *Quincy University* Alissa A. Neill, University of Rhode Island Dawn Nelson, Community College of Southern Nevada

Joseph Newhouse, California University of Pennsylvania Jeffrey Newman, Lycoming College David L.G. Noakes, University of Guelph Shawn Nordell, St. Louis University Tonye E. Numbere, University of Missouri, Rolla Lori Nicholas, New York University Jorge Obeso, Miami-Dade College, North Campus Erin O'Brien, Dixie College Igor Oksov, Union County College Kevin Padian, University of California, Berkeley Arnas Palaima, University of Mississippi Anthony Palombella, Longwood University Marilee Benore Parsons, University of Michigan, Dearborn Steven L. Peck, Brigham Young University Javier Penalosa, Buffalo State College Murray Paton Pendarvis, Southeastern Louisiana University Rhoda Perozzi, Virginia Commonwealth University John Peters, College of Charleston Patricia Phelps, Austin Community College Polly Phillips, Florida International University Indiren Pillay, Culver-Stockton College Francis J. Pitocchelli, Saint Anselm College Nancy Platt, Pima College Roberta L. Pohlman, Wright State University Calvin Porter, *Xavier University* Linda Potts, University of North Carolina, Wilmington Robert Pozos, San Diego State University Marion Preest, The Claremont Colleges Gregory Pryor, Francis Marion University Rongsun Pu, Kean University Narayanan Rajendran, Kentucky State University Anne E. Reilly, Florida Atlantic University Michael H. Renfroe, James Madison University Laura Rhoads, State University of New York, Potsdam Ashley Rhodes, Kansas State University Gwynne S. Rife, University of Findlay Todd Rimkus, Marymount University Laurel Roberts, University of Pittsburgh Wilma Robertson, Boise State University Bill Rogers, Ball State University William E. Rogers, Texas A&M University Troy Rohn, Boise State University Deborah Ross, Indiana University/Purdue University Christel Rowe, Hibbing Community College Joanne Russell, Manchester Community College Michael Rutledge, Middle Tennessee State University Wendy Ryan, Kutztown University Christopher Sacchi, Kutztown University Kim Sadler, Middle Tennessee State University Brian Sailer, Albuquerque Technical Vocational Institute Jasmine Saros, University of Wisconsin, La Crosse Ken Saville, Albion College Michael Sawey, Texas Christian University Louis Scala, *Kutztown University* Debbie Scheidemantel, Pima College

Daniel C. Scheirer, Northeastern University Beverly Schieltz, Wright State University Nancy Schmidt, Pima Community College Robert Schoch, Boston University Julie Schroer, Bismarck State College Fayla Schwartz, Everett Community College Steven Scott, Merritt College Gray Scrimgeour, University of Toronto Roger Seeber, West Liberty State College Mary Severinghaus, Parkland College Allison Shearer, Grossmont College Robert Shetlar, Georgia Southern University Cara Shillington, Eastern Michigan University Beatrice Sirakaya, Pennsylvania State University Cynthia Sirna, Gadsden State Community College Lynnda Skidmore, Wayne County Community College Thomas Sluss, Fort Lewis College Brian Smith Black, Hills State University Douglas Smith, Clarion University of Pennsylvania Mark Smith, Chaffey College Gregory Smutzer, Temple University Sally Sommers, Smith Boston University Anna Bess Sorin, University of Memphis Bryan Spohn Florida, *Community College at Jacksonville*, Kent Campus Carol St. Angelo, Hofstra University Amanda Starnes, *Emory University* Susan L. Steen, Idaho State University Timothy Stewart, Longwood College Shawn Stover, Davis and Elkins College Bradley J. Swanson, Central Michigan University Joyce Tamashiro, University of Puget Sound Jeffrey Taylor, Slippery Rock University Martha Taylor, Cornell University Glena Temple, Viterbo Tania Thalkar, Clarion University of Pennsylvania Jeff Thomas, California State University, Northridge Alice Templet, Nicholls State University Jeffrey Thomas, University of California, Los Angeles Janis Thompson, Lorain County Community College Nina Thumser, California University of Pennsylvania Alana Tibbets, Southern Illinois University, Edwardsville Martin Tracey, Florida International University Jeffrey Travis, State University of New York, Albany Michael Troyan, Pennsylvania State University Robert Turgeon, Cornell University Michael Tveten, Pima Community College, Northwest Campus James Urban, Kansas State University Brandi Van Roo, Framingham State College John Vaughan, St. Petersburg Junior College Martin Vaughan, Indiana State University Mark Venable, Appalachian State University Paul Verrell, Washington State University Tanya Vickers, University of Utah

Janet Vigna, Grand Valley State University Sean Walker, California State University, Fullerton Don Waller, University of Wisconsin, Madison Tracy Ware, Salem State College Jennifer Warner, University of North Carolina, Charlotte Derek Weber, Raritan Valley Community College Carol Weaver, Union University Frances Weaver, Widener University Elizabeth Welnhofer, Canisius College Marcia Wendeln, Wright State University Shauna Weyrauch, Ohio State University, Newark Wayne Whaley, Utah Valley State College Howard Whiteman, Murray State University Jennifer Wiatrowski, Pasco-Hernando Community College Vernon Wiersema, Houston Community College Gerald Wilcox, Potomac State College Peter J. Wilkin, Purdue University North Central Robert R. Wise, University of Wisconsin, Oshkosh Michelle Withers, Louisiana State University Art Woods, University of Texas, Austin Elton Woodward, Daytona Beach Community College Kenneth Wunch, Sam Houston State University

Donna Young, University of Winnipeg Michelle L. Zjhra, Georgia Southern University John Zook, Ohio University Michelle Zurawski, Moraine Valley Community College

### **The Book Team**

We feel blessed to be able to work with Star MacKenzie, our editor for the last three editions, and our new development editor Leata Holloway. Both of these women are insightful, funny, kind, and generous with their time. Their commitment to producing an excellent book that meets the needs of students and instructors is unrivaled in the industry.

This book is dedicated to our families, friends, and colleagues who have supported us over the years. Having loving families, great friends, and a supportive work environment has enabled us to make this heartfelt contribution to non-majors biology education.

> Colleen Belk and Virginia Borden Maier

"Because science, told as a story, can intrigue and inform the non-scientific minds among us, it has the potential to bridge the two cultures into which civilization is split the sciences and the humanities. For educators, stories are an exciting way to draw young minds into the scientific culture."

-E.O. WILSON

# **Brief Contents**

#### **CHAPTER 1**

Can Science Cure the Common Cold? 2 Introduction to the Scientific Method

#### UNIT ONE Chemistry and Cells

#### **CHAPTER 2**

Science Fiction, Bad Science, and Pseudoscience 30 Water, Biochemistry, and Cells

#### **CHAPTER 3**

Is It Possible to Supplement Your Way to Better Performance and Health? 50 Nutrients and Membrane Transport

#### **CHAPTER 4**

Body Weight and Health 70 Enzymes, Metabolism, and Cellular Respiration

CHAPTER 5 Life in the Greenhouse 86 Photosynthesis and Climate Change

### 

#### Genetics

#### **CHAPTER 6**

Cancer 106 DNA Synthesis, Mitosis, and Meiosis

#### **CHAPTER 7**

Are You Only as Smart as Your Genes? 132 Mendelian and Quantitative Genetics

#### **CHAPTER 8**

DNA Detective 158 Complex Patterns of Inheritance and DNA Profiling

#### **CHAPTER 9**

Genetically Modified Organisms 176 Gene Expression, Mutation, Stem Cells, and Cloning

#### UNIT THREE

**Evolution** 

#### **CHAPTER 10**

Where Did We Come From? 200 The Evidence for Evolution

#### **CHAPTER 11**

An Evolving Enemy 232 Natural Selection

#### **CHAPTER 12**

Who Am I? 256 Species and Races

#### **CHAPTER 13**

The Greatest Species on Earth? 286 Biodiversity and Classification

#### UNIT FOUR

#### Ecology

CHAPTER 14 Is the Human Population Too

Large? 316 Population Ecology

#### **CHAPTER 15**

Conserving Biodiversity 334 Community and Ecosystem Ecology

CHAPTER 16 Where Do You Live? 366 Climate and Biomes

#### UNIT FIVE

#### Animal Structure and Function

#### **CHAPTER 17**

Organ Donation 396 Tissues and Organs

#### CHAPTER 18

Binge Drinking 414 The Digestive and Urinary Systems

#### **CHAPTER 19**

Clearing the Air 428 Respiratory and Cardiovascular Systems

#### CHAPTER 20

Vaccination: Protection and Prevention or Peril? 450 Immune System, Bacteria, Viruses, and Other Pathogens

#### **CHAPTER 21**

Human Sex Differences 470 Endocrine, Skeletal, and Muscular Systems

#### CHAPTER 22

Is There Something in the Water? 486 Reproductive and Developmental Biology

#### **CHAPTER 23**

Study Drugs: Brain Boost or Brain Drain? 512 Brain Structure and Function

#### UNIT SIX Plant Biology

#### CHAPTER 24

Feeding the World 530 Plant Structure and Growth

#### CHAPTER 25

Growing a Green Thumb 562 Plant Physiology

# Contents

#### **CHAPTER 1**

#### Can Science Cure the Common Cold? 2 Introduction to the Scientific Method

- **1.1 The Process of Science 4** The Nature of Hypotheses 4 Scientific Theories 5 The Logic of Hypothesis Tests 6
- **1.2 Hypothesis Testing 8** The Experimental Method 8 Controlled Experiments 10 Minimizing Bias in Experimental Design 11 Using Correlation to Test Hypotheses 12
- **1.3 Understanding Statistics 16** What Statistical Tests Can Tell Us 17 What Statistical Tests Cannot Tell Us 20
- **1.4 Evaluating Scientific Information 21** Primary Sources 21 Information from Anecdotes 22 Science in the News 22 Understanding Science from Secondary Sources 23
- **1.5** Is There a Cure for the Common Cold? 24

Savvy Reader A Toolkit for Evaluating Science in the News 25 Sounds Right, But Is It? 26 Chapter Review 27

#### UNIT ONE Chemistry and Cells

#### **CHAPTER 2**

Science Fiction, Bad Science, and Pseudoscience 30 Water, Biochemistry, and Cells

#### **2.1** A Definition of Life 32

2.2 The Properties of Water 33 The Structure of Water 34 Water Is a Good Solvent 34 Water Facilitates Chemical Reactions 34 Water Is Cohesive 35 Water Moderates Temperature 35



- 2.3 Chemistry for Biology Students 36 Chemical Bonds 36
- 2.4 Biological Macromolecules 39 Carbohydrates 39 Proteins 40 Lipids 41 Nucleic Acids 42

**2.5** An Introduction to Evolutionary Theory 44

Savvy Reader lonized Water 47 Sounds Right, But Is It? 47

#### **Chapter Review 48**

#### **CHAPTER 3**

Is It Possible to Supplement Your Way to Better Performance and Health? 50 Nutrients and Membrane Transport

- **3.1 Nutrients 52** Macronutrients 52 Micronutrients 55 Antioxidants 56
- 3.2 Cell Structure 59 Plasma Membrane 59 Subcellular Structures 60
- **3.3 Transport across Membranes 63** Membrane Transport 63

Savvy Reader Probiotics 66

Sounds Right, But Is It? 67

Chapter Review 67

#### **CHAPTER 4**

#### Body Weight and Health 70 Enzymes, Metabolism, and Cellular Respiration

- 4.1 Enzymes and Metabolism 72 Enzymes 72 Metabolism 73
- **4.2 Cellular Respiration 74** Structure and Function of ATP 74 Cellular Respiration 76 Metabolism of Other Nutrients 79 Metabolism without Oxygen: Anaerobic Respiration and Fermentation 80
- **4.3 Body Weight and Health 81** Body Mass Index 81 Overweight and Underweight Are Both Unhealthy 81

Savvy Reader Hoodia for Weight Loss 82

Sounds Right, But Is It? 83

**Chapter Review 84** 

#### **CHAPTER 5**

#### Life in the Greenhouse 86 Photosynthesis and Climate Change

- 5.1 The Greenhouse Effect 88 Water, Heat, and Temperature 89
- **5.2** The Flow of Carbon 90
- 5.3 Can Photosynthesis Slow Down Global Climate Change? 93 Chloroplasts: The Site of Photosynthesis 93 The Process of Photosynthesis 94
- **5.4** How High Temperatures Might Reduce Photosynthesis 97
- **5.5** Decreasing the Effects of Climate Change 99

Savvy Reader Is Climate Change More Good Than Bad? 102 Sounds Right, But Is It? 102

Chapter Review 103

### UNIT TWO Genetics

#### **CHAPTER 6**

#### **Cancer** 106 DNA Synthesis, Mitosis, and Meiosis

- 6.1 What Is Cancer? 108 Tumors Can Be Cancerous 108 Risk Factors for Cancer 108
- 6.2 Passing Genes and Chromosomes to Daughter Cells 110 Genes and Chromosomes 111 DNA Replication 111
- 6.3 The Cell Cycle and Mitosis 113 Interphase 113 Mitosis 114 Cytokinesis 116
- 6.4 Cell Cycle Control 116 Tumor Suppressors Prevent Uncontrolled Cell Division 116
- **6.5 Cancer Detection and Treatment 118** Detection Methods: Biopsy 118 Treatment Methods: Chemotherapy and Radiation 119

#### 6.6 Meiosis 120

Interphase 121 Meiosis I 122 Meiosis II 123 Crossing Over and Random Alignment 124

Savvy Reader Alternative Cancer Treatments 127 Sounds Right, But Is It? 128 Chapter Review 129



#### **CHAPTER 7**

#### Are You Only as Smart as Your Genes? 132 Mendelian and Quantitative Genetics

- **7.1** The Inheritance of Traits 134 Genes and Chromosomes 134 Producing Diversity in Offspring 135
- 7.2 Mendelian Genetics: When the Role of Genes Is Clear 140 Genotype and Phenotype 140 Genetic Diseases in Humans 142 Using Punnett Squares to Predict Offspring Genotypes 143
- 7.3 Quantitative Genetics: When Genes and Environment Interact 146 Why Traits Are Quantitative 147 Calculating Heritability 148
- **7.4 Genes, Environment, and the Individual 150** The Use and Misuse of Heritability 151 How Do Genes Matter? 153

 $Savvy \ Reader \ \ {\mbox{Can Your Genes Be Bullied}?} \ 154$ 

Sounds Right, But Is It? 154

**Chapter Review 155** 

#### **CHAPTER 8**

DNA Detective 158 Complex Patterns of Inheritance and DNA Profiling

- 8.1 Extensions of Mendelian Genetics 160 Incomplete Dominance, Codominance, Multiple Alleles, and Pleiotropy 160
- 8.2 Sex Determination and Sex Linkage 163 Chromosomal Sex Determination 164 Sex Linkage 164
- 8.3 Pedigrees 166
- 8.4 DNA Profiling 168 DNA Profiling 168 Mystery Solved 170

Savvy Reader Choosing the Sex of Your Child 173

Sounds Right, But Is It? 173

**Chapter Review 174** 



#### **CHAPTER 9**

#### Genetically Modified Organisms 176 Gene Expression, Mutation, Stem Cells, and Cloning

9.1 Protein Synthesis and Gene Expression 178 From Gene to Protein 178 Transcription 179 Translation 180 Mutations 184 Gene Expression 185

- **9.2 Producing Recombinant Proteins 187** Cloning a Gene Using Bacteria 187
- **9.3 Genetically Modified Plants and Animals 190** Modifying Crop Plants 190 Modifying Fish for Human Consumption 191 Pharming 192
- **9.4 Genetically Modified Humans 192** Stem Cells 193 Gene Therapy 194 Cloning Humans 194

Savvy Reader Labeling GMOs 196

Sounds Right, But Is It? 196

Chapter Review 197

# UNIT THREE **Evolution**

#### CHAPTER 10

Where Did We Come From? 200 The Evidence for Evolution

10.1 What Is Evolution? 202 The Process of Evolution 202 The Theory of Evolution 203

### **10.2** Charles Darwin and the Theory of Evolution 204

Early Views of Evolution 205 The Voyage of the *Beagle* 206 Developing the Hypothesis of Common Descent 206 Alternative Ideas on the Origins and Relationships among Organisms 207

#### **10.3** Examining the Evidence for Common Descent 209

Linnaean Classification 209 Anatomical Homology 211 Developmental Homologies 214 Molecular Homology 214 Biogeography 216 The Fossil Record 217 The Record of Our Ancestors 219

#### 10.4 Are Alternatives to the Theory of Evolution Equally Valid? 222 Weighing the Alternatives 223

The Best Scientific Explanation for the Diversity of Life 227

 $Savvy \ Reader \ \text{ Is There Still Scientific Debate about Evolution? } 227$ 

Sounds Right, But Is It? 228

**Chapter Review 228** 

#### **CHAPTER 11**

#### An Evolving Enemy 232 Natural Selection

- **11.1 Return of a Killer 234** What Is Tuberculosis? 234 Treatment—and Treatment Failure 235
- **11.2 Natural Selection Causes Evolution 236** Darwin's Observations 236 Darwin's Inference: Natural Selection Causes Evolution 239 Testing Natural Selection 240
- **11.3 Natural Selection Since Darwin 242** The Modern Synthesis 242 The Subtleties of Natural Selection 244 Patterns of Selection 246
- **11.4 Natural Selection and Human Health 248** Tuberculosis Fits Darwin's Observations 248 Selecting for Drug Resistance 249 Stopping Drug Resistance 249 Can Natural Selection Save Us from Superbugs? 251

 $Savvy \ Reader \ \text{Blogging the TB Story} \ 252$ 

Sounds Right, But Is It? 253

**Chapter Review 253** 

#### CHAPTER 12

#### Who Am I? 256 Species and Races

#### 12.1 What Is a Species? 258

The Biological Species Concept 258 Speciation 260 Isolation and Divergence of Gene Pools 262 The Evolution of Reproductive Isolation 263

#### **12.2** Are Human Races Biological? 265

The History of Human Races 265 The Morphological Species Concept 266 Modern Humans: A History 266 Genetic Evidence of Divergence 267 Calculating Allele Frequencies 268 Human Races Are Not Isolated Biological Groups 270 Human Races Have Never Been Truly Isolated 274

#### 12.3 Why Human Groups Differ 274

Natural Selection 275 Convergent Evolution 276 Genetic Drift 278 Sexual Selection 280 Assortative Mating 281

Savvy Reader Race and Health Guidelines 282

Sounds Right, But Is It? 283

Chapter Review 283

#### **CHAPTER 13**

The Greatest Species on Earth? 286 Biodiversity and Classification

- **13.1 Biological Classification 288** How Many Species Exist? 288 Kingdoms and Domains 289
- **13.2 The Diversity of Life 294** The Domains Bacteria and Archaea 294 The Origin of the Domain Eukarya 295 Kingdom Protista 297



#### **XXVIII** CONTENTS

Kingdom Animalia 297 Kingdom Fungi 302 Kingdom Plantae 305 Not Quite Living: Viruses 308

- **13.3 Learning about Species 309** Reconstructing Evolutionary History 309 The Greatest Species on Earth 311
- Savvy Reader Are Middle-Aged Humans Evolution's Greatest Accomplishment? 312

Sounds Right, But Is It? 313

**Chapter Review 314** 

### UNIT FOUR Ecology

#### **CHAPTER 14**

### Is the Human Population Too Large? 316 Population Ecology

- **14.1 Population Growth 318** Population Structure 318 Exponential Population Growth 320 The Demographic Transition 321
- **14.2 Limits to Population Growth 322** Carrying Capacity and Logistic Growth 323 Earth's Carrying Capacity for Humans 324
- **14.3 The Future of the Human Population 326** A Possible Population Crash? 326 Avoiding Disaster 328
- Savvy Reader Using Science to Urge Action 330

Sounds Right, But Is It? 330

#### **Chapter Review 331**

#### **CHAPTER 15**

#### Conserving Biodiversity 334 Community and Ecosystem Ecology

- **15.1 The Sixth Extinction 336** Measuring Extinction Rates 336 Causes of Extinction 338
- **15.2 The Consequences of Extinction 343** Loss of Resources 343 Predation, Mutualism, and Competition 344 Energy and Chemical Flows 351 Psychological Effects 352
- **15.3 Saving Species 353** Protecting Habitat 353 Small Populations Are Vulnerable 355



Conservation Genetics 357 Protecting Biodiversity versus Meeting Human Needs 360

Savvy Reader What Happens When a Species Recovers 362 Sounds Right, But Is It? 362 Chapter Review 363

#### **CHAPTER 16**

#### Where Do You Live? 366 Climate and Biomes

- **16.1 Global and Regional Climate 368** Global Temperature and Precipitation Patterns 370
- **16.2 Terrestrial Biomes 374** Forests and Shrublands 377 Grasslands 379 Desert 380 Tundra 381
- 16.3 Aquatic Biomes 381 Freshwater 381 Saltwater 385
- **16.4 The Human Impact 386** Energy and Natural Resources 387 Waste Production 388

Savvy Reader Greenwashing 392 Sounds Right, But Is It? 393 Chapter Review 393

#### UNIT FIVE Animal Structure and Function

#### **CHAPTER 17**

#### Organ Donation 396 Tissues and Organs

**17.1 Tissues 398** Epithelial Tissue 398 Connective Tissue 399 Muscle Tissue 401 Nervous Tissue 402 Tissue Donation 403

**17.2 Organs and Organ Systems 404** Organs: The Liver as a Model Organ 404

**17.3 Regulating the Internal Environment 407** Negative Feedback 407 Positive Feedback 408 Growing Replacement Organs 408 Organ Donation 409

 $Savvy \ Reader \ \ {\mbox{Trafficking in Kidneys}} \ \ 410$ 

Sounds Right, But Is It? 411

**Chapter Review 412** 

#### **CHAPTER 18**

#### **Binge Drinking** 414 The Digestive and Urinary Systems

**18.1 The Digestive System 416** Mechanical and Chemical Breakdown of Food 416 Absorption of Digested Foods 419 Regulation of Digestive Secretions 419

**18.2** Removing Toxins from the Body: The Urinary System 420 Kidney Structure and Function 420 Engaging Safely with Alcohol 422

Savvy Reader Sexual Assault on College Campuses 425 Sounds Right, But Is It? 426 Chapter Review 426

#### **CHAPTER 19**

#### Clearing the Air 428 Respiratory and Cardiovascular Systems

**19.1 Effects of Smoke on the Respiratory System 430** What Happens When You Take a Breath? 430 Gas Exchange 434 The Role of Hemoglobin in Gas Exchange 435 Smoke Particles and Lung Function 435

#### **19.2 Spreading the Effects of Smoke: The Cardiovascular System 437** Structure of the Cardiovascular System 437 Movement of Materials through the Cardiovascular

System 442 Smoke and Cardiovascular Disease 443

Savvy Reader Opinion Polling 446 Sounds Right, But Is It? 446

**Chapter Review 447** 

#### **CHAPTER 20**

Vaccination: Protection and Prevention or Peril? 450 Immune System, Bacteria, Viruses, and Other Pathogens

20.1 Infectious Agents 452 Bacteria 452 Viruses 455 Eukaryotic Pathogens 459

#### 20.2 The Body's Response to Infection: The Immune System 460

First Line of Defense: Skin and Mucous Membranes 460 Second Line of Defense: Phagocytes and Macrophages, Inflammation, Defensive Proteins, and Fever 460 Third Line of Defense: Lymphocytes 461 Cell-Mediated and Antibody-Mediated Immunity 465

Savvy Reader HIV and AIDS 467 Sounds Right, But Is It? 467 Chapter Review 468



#### **CHAPTER 21**

#### Human Sex Differences 470 Endocrine, Skeletal, and Muscular Systems

- 21.1 The Endocrine System 472 Hormones 472 Endocrine Glands 472
- **21.2 The Skeletal System 475** Bone Structure and Remodeling 476
- 21.3 The Muscular System 478 Muscle Structure and Contraction 478 Muscle Interaction with Bones 480 Sex Differences in Muscle 481
- 21.4 Other Biology-Based Sex Differences 481

Savvy Reader Anabolic Steroids Use 483

Sounds Right, But Is It? 483

**Chapter Review 484** 

#### **CHAPTER 22**

### Is There Something in the Water? 486

Reproductive and Developmental Biology

- 22.1 Principles of Animal Reproduction 488 Asexual Reproduction 488 Sexual Reproduction 488
- 22.2 Human Reproduction 489 Reproductive Systems 490 Gametogenesis 492 The Menstrual Cycle 497
- 22.3 Human Development 501 Fertilization 501 Embryonic Development 502 Pregnancy 505 Childbirth 506

Savvy Reader Endocrine Disruption and Early Puberty 508 Sounds Right, But Is It? 509 Chapter Review 509



#### **CHAPTER 23**

#### Study Drugs: Brain Boost or Brain Drain? 512 Brain Structure and Function

#### 23.1 The Nervous System 514 Central and Peripheral Nervous Systems 514 The Senses 514 Amphetamines Act on the Nervous System 516

### 23.2 The Human Brain 517

Cerebrum 518 Thalamus and Hypothalamus 519 Cerebellum and Brain Stem 519

#### 23.3 Neurons 520 Neuron Structure and Function 520 Nonmedical Use of ADD Medications 524

Savvy Reader Prescription Drug Abuse 527 Sounds Right, But Is It? 527 Chapter Review 528

-

#### UNIT SIX Plant Biology

#### CHAPTER 24

Feeding the World 530 Plant Structure and Growth

#### **24.1 Plants as Food 532** The Evolution of Agriculture: Food Plant Diversity 532 Plant Structure 533 Plant Reproduction 536

#### **24.2** Plant Growth Requirements 540

How Plants Grow 540 Maximizing Plant Growth: Water, Nutrients, and Pest Control 543 Designing Better Plants: Hybrids and Genetic Engineering 550

**24.3 The Future of Agriculture 550** Modern Agriculture Causes Environmental Damage 551 How to Reduce the Damage 553

Savvy Reader Is There a Health Benefit to Organic Foods? 558 Sounds Right, But Is It? 559

**Chapter Review 559** 

#### **CHAPTER 25**

#### Growing a Green Thumb 562 Plant Physiology

**25.1 The Right Plant for the Place: Water Relations 564** Transpiration 564 Adaptations That Affect Transpiration 566 Water Inside Plant Cells 569

25.2 A Beautiful Garden: Sap Translocation, Photoperiodism, and Flower and Fruit Production 571 Translocation of Sugars and Nutrients 571 Managing Translocation 572 Photoperiodism 574



25.3 Pleasing Forms: Tropisms and Hormones 576 Tropisms 577 Hormones 578


Savvy Reader The Benefits of Gardening 580 Sounds Right, But Is It? 580

Chapter Review 581

Appendix: Metric System Conversions A-1 Answers Ans-1 Glossary G-1 Credits C-1 Index I-1



# **Can Science Cure the Common Cold?**



#### 1.1 The Process of Science 4

The Nature of Hypotheses Scientific Theories The Logic of Hypothesis Tests

### 1.2 Hypothesis Testing 8

The Experimental Method Controlled Experiments Minimizing Bias in Experimental Design Using Correlation to Test Hypotheses

#### 1.3 Understanding Statistics 16

What Statistical Tests Can Tell Us What Statistical Tests Can Tell Us: A Closer Look What Statistical Tests Cannot Tell Us

#### 1.4 Evaluating Scientific Information 21

Primary Sources Information from Anecdotes Science in the News Understanding Science from Secondary Sources Another cold! What can I do?

1.5 Is There a Cure for the Common Cold? 24

#### savvy reader

A Toolkit for Evaluating Science in the News 25

SOUNDS RIGHT, BUT IS IT? 26

# Introduction to the Scientific Method

We have all been there—you just recover from one bad head cold and on a morning soon after you notice that scratchy feeling in your throat that signals a new one is about to begin. It is always at the worst time, too, when you have an important exam coming up, a term paper due, and a packed social calendar. Why are you sick yet again? What can you do about it?

If you ask your friends and relatives, you will hear the usual advice on how to prevent and treat colds: Take massive doses of vitamin C. Suck on zinc lozenges. Drink plenty of echinacea tea. Meditate. Get more rest. Exercise vigorously every day. Put that hat on when you go outside! You are left with an overwhelming list of options, often contradictory and some contrary to common sense.



Take massive doses of vitamin C?



#### **Drink echinacea tea?**

If you keep up with health news, you may be even more confused. One website reports that a popular over-the-counter cold treatment is effective, while a local TV news story details the risks of using this remedy and highlights its ineffectiveness. How do you decide what to do?

Faced with this bewildering situation, most people follow the advice that makes the most sense to them, and if they find they still feel terrible, they try another remedy. Testing ideas and discarding ones that don't work is a kind of "everyday science." This technique has its limitations—for example, even if you feel better after trying a new cold treatment, you can't know if your recovery occurred because the treatment was effective or because the cold was ending anyway.

What professional scientists do is a more refined version of this everyday science—using strategies that help eliminate other possible explanations for a result. And while some fields of science may use unintelligible words or complicated and expensive equipment, the basic process for testing ideas is simple and universal to all areas of science. An understanding of this process can help you evaluate information about many issues that may concern and intrigue you-from health issues, to global warming, to the origin of life and the universe-with more confidence. In this chapter, we introduce you to the powerful process scientists use by asking the question we've considered here: Is there a cure for the common cold?



How would a scientist determine which advice is best?

### **1.1** The Process of Science

The term *science* can refer to a body of knowledge—for example, the science of **biology** is the study of living organisms. You may believe that science requires near-perfect recall of specific sets of facts about the world. In reality, this goal is

impossible and unnecessary—we do have reference books, after all. The real action in science is not memorizing what is already known but using the process of science to discover something new and unknown.

This process—making observations of the world, proposing ideas about how something works, testing those ideas, and discarding (or modifying) our ideas in response to the test results—is the essence of the **scientific method**. The scientific method allows us to solve problems and

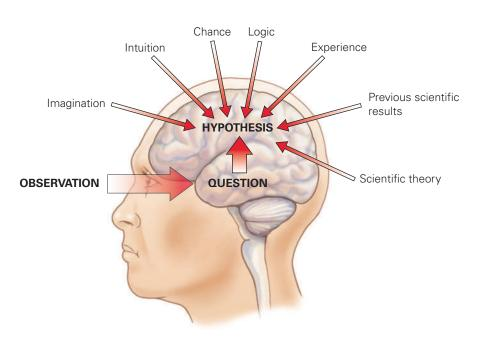
answer questions efficiently and effectively. Can we use the scientific method to solve the complicated problem of preventing and treating colds?

#### The Nature of Hypotheses

The statements our friends and family make about which actions will help us remain healthy (for example, the advice to wear a hat) are in some part based on the advice giver's understanding of how our bodies resist colds. Ideas about "how things work" are called **hypotheses.** Or, more formally, a hypothesis is a proposed explanation for one or more observations.

Hypotheses in biology come from knowledge about how the body and other biological systems work, experiences in similar situations, our understanding of \_\_\_\_\_\_ other scientific research, and logical reasoning; they are also shaped by our creative mind (**FIGURE 1.1**). When your mom tells you to dress warmly to \_\_\_\_\_\_ avoid colds, she is basing her advice on the following hypothesis: Becoming chilled makes you more susceptible to illness.

The hallmark of science is that hypotheses are subject to rigorous testing. Therefore, scientific hypotheses must be **testable**—it must be possible to evaluate a hypothesis through observations of the measurable universe. Not all hypotheses are testable. For instance, the statement that "colds are generated by disturbances in psychic energy" is not a scientific hypothesis because psychic energy has not been demonstrated to exist and thus cannot be measured in a test.



**bio-** means life.

**-ology** means the study of or branch of knowledge about.

**hypo-** means under, below, or basis.

#### FIGURE 1.1 Hypothesis generation.

All of us generate hypotheses. Many different factors, both logical and creative, influence the development of a hypothesis. Scientific hypotheses are both testable and falsifiable.

### Visualize This

Most colleges require students who are science majors to take courses in the humanities and social sciences, just as they require students in these majors to take science courses. What skills do scientists gain from humanities and social sciences that can help them be better scientists? In addition, hypotheses that require the intervention of a supernatural force cannot be tested scientifically. If something is **supernatural**, it is not constrained by any laws of nature, and its behavior cannot be predicted using our current understanding of the natural world. A scientific hypothesis must also be **falsifiable**; that is, an observation or set of observations could potentially prove it false. The hypothesis that exposure to cold temperatures increases your susceptibility to colds is falsifiable; we can imagine an observation that would cause us to reject this hypothesis (for instance, the observation that people exposed to cold temperatures do not catch more colds than people protected from chills). Of course, not all hypotheses are proved false, but it is essential in science that incorrect ideas be discarded, which can occur only if it is *possible* to prove those ideas false. Lack of falsifiability is another reason supernatural hypotheses cannot be scientific. Because a supernatural force can cause any possible result, hypotheses that rely on supernatural forces cannot be falsified.

Finally, statements that are value judgments, such as, "It is wrong to cheat on an exam," are not scientific because different people have different ideas about right and wrong. It is impossible to falsify these types of statements. To find answers to questions of morality, ethics, or justice, we turn to other methods of gaining understanding—such as philosophy and religion.

#### **Scientific Theories**

Most hypotheses fit into a larger picture of scientific understanding. We can see this relationship when examining how research upended a commonly held belief about diet and health—that chronic stomach and intestinal inflammation is caused by eating too much spicy food. This belief directed the standard medical practice for ulcer treatment for decades. Patients with ulcers were prescribed drugs that reduced stomach acid levels and advised to avoid eating acidic or highly spiced foods. These treatments were rarely successful, and ulcers were considered chronic problems.

In 1982, Australian scientists Robin Warren and Barry Marshall discovered that the bacterium *Helicobacter pylori* was present in nearly all samples of ulcer tissue that they examined (**FIGURE 1.2**). From this observation, Warren and Marshall reasoned that *H. pylori* infection—invasion of the stomach wall by the bacteria—was the cause of most ulcers. Barry Marshall even tested this hypothesis on himself by consuming live *H. pylori*. He subsequently suffered from acute stomach pain.

Warren and Marshall's colleagues were at first unconvinced that ulcers could have such a simple cause. Today, the hypothesis that *H. pylori* infection is responsible for most ulcers is accepted as fact. Why is this the case? First, no reasonable alternative hypotheses about the causes of ulcers (for instance, consumption of spicy foods) has been consistently supported by hypothesis tests; and second, the hypothesis has not been rejected—that is, there have been no carefully designed experiments that show that *H. pylori* removal fails to cure most ulcers.

The third reason that the relationship between *H. pylori* and ulcers is considered fact is that it conforms to a well-accepted scientific principle, namely, the germ theory of disease. A **scientific theory** is an explanation for a set of related observations that is based on well-supported hypotheses from several different, independent lines of research. The basic premise of germ theory is that microorganisms (that is, organisms too small to be seen with the naked eye) are the cause of some or all human diseases.

The biologist Louis Pasteur first observed that bacteria cause milk to become sour. From this observation, he reasoned that these same types of organisms could injure humans. Later, Robert Koch demonstrated a link between anthrax bacteria and a specific set of fatal symptoms in mice, providing additional evidence for the theory. Germ theory is further supported by the observation that (a)



(b)



FIGURE 1.2 A scientific breakthrough. (a) *Helicobacter pylori* on stomach lining (image from electron microscope). (b) Robin Warren and Barry Marshall won the 2005 Nobel Prize in Medicine for their discovery of the link between *H. pylori* and ulcers.



If you ask your friends and relatives, you will hear the usual advice on how to prevent and treat colds.

**induc-** means to rely on reason to derive principles (also, to cause to happen).

**deduc-** means to reason out, working from facts.

antibiotic treatment that targets particular microorganisms can cure certain illnesses—as is the case with bacteria-caused ulcers.

In everyday speech, the word *theory* is synonymous with untested ideas based on little information. In contrast, scientists use the term when referring to well-supported ideas of how the natural world works. The supporting foundation of all scientific theories is multiple hypothesis tests.

### The Logic of Hypothesis Tests

One common hypothesis about cold prevention is that taking vitamin C supplements keeps you healthy. This hypothesis is very appealing, especially given the following generally accepted facts:

- 1. Fruits and vegetables contain a lot of vitamin C.
- 2. People with diets rich in fruits and vegetables are generally healthier than people who skimp on these food items.
- 3. Vitamin C is known to be an anti-inflammatory agent, reducing throat and nose irritation.

With these facts in mind, we can state the following testable and falsifiable hypothesis: Consuming vitamin C decreases the risk of catching a cold. This hypothesis makes sense given the statements just listed and the experiences of the many people who insist that vitamin C keeps them healthy.

The process used to construct this hypothesis is called **inductive** 

reasoning—combining a series of specific observations (here, statements 1–3)
 to discern a general principle. Inductive reasoning is an essential tool for understanding the world. However, a word of caution is in order: Just
 because the inductive reasoning that led to a hypothesis seems to make sense does not mean that the hypothesis is necessarily true. The example that follows demonstrates this point.

Consider the ancient hypothesis that the sun revolves around Earth. This hypothesis was induced based on the observations that the sun rose in the east every morning, traveled across the sky, and set in the west every night. For almost all of history, this hypothesis was considered to be a "fact" by nearly all of Western society. It wasn't until the early seventeenth century that this hypothesis was overturned—as the result of Galileo Galilei's observations of Venus. His observations proved false the hypothesis that the sun revolved around Earth. Galileo's work helped to confirm the more modern hypothesis, proposed by Nicolaus Copernicus, that Earth revolves around the sun.

So, even though the hypothesis about vitamin C is sensible, it needs to be tested to see if it can be proved false. Hypothesis testing is based on **deductive** 

**reasoning** or deduction. Deduction involves using a general principle to predict an expected observation. This **prediction** concerns the outcome of an action, test, or investigation. In other words, the prediction is the result we expect from a hypothesis test.

Deductive reasoning takes the form of "if/then" statements. That is, if our idea is correct, then we expect to observe a specific outcome from a hypothesis test. A prediction based on the vitamin *C* hypothesis could be: *If* vitamin *C* decreases the risk of catching a cold, *then* people who take vitamin *C* supplements with their regular diets will experience fewer colds than will people who do not take supplements.

**STOP** & **STRETCH** Consider the following scenario: Your coworker, Homer, is a notorious doughnut lover who has a nose for free food. You walk into the break room one morning to discover a box from the doughnut shop that is already completely empty. According to this information, what most likely happened to the doughnuts? Is this inductive or deductive reasoning?

Deductive reasoning, with its resulting predictions, is a powerful method for testing hypotheses. However, the structure of such a statement means that hypotheses can be clearly rejected if untrue but impossible to prove if true. This shortcoming is illustrated using the if/then statement concerning vitamin C and colds (**FIGURE 1.3**).

Consider the possible outcomes of a comparison between people who supplement with vitamin C and those who do not. People who take vitamin C supplements may suffer through more colds than people who do not; they may have the same number of colds as the people who do not supplement; or supplementers may in fact experience fewer colds. What does each of these results tell us about the hypothesis?

If, in a well-designed test, people who take vitamin C have more colds or the same number of colds as those who do not supplement, then the hypothesis that vitamin C provides protection against colds can be clearly rejected. But what if people who supplement with vitamin C do experience fewer colds? If this is the case, then we can only say that the hypothesis has been supported and not disproven.

Why is it impossible to say from this possible experimental result that the hypothesis that vitamin C prevents colds is true? Because there are **alternative hypotheses** that explain why people with different vitamin-taking habits vary in their cold susceptibility. In other words, demonstrating the truth of the *then* portion of a deductive statement does not prove that the *if* portion is true.

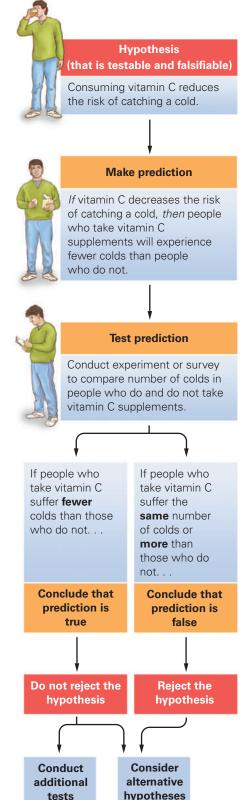
**STOP** & **STRETCH** Consider this if/then statement: If your coworker Homer ate all the doughnuts, then there won't be any doughnuts left in the box that was placed in the break room 30 minutes ago. Imagine you find that the doughnuts are all gone—did you just prove that Homer ate them? Why or why not?

Consider the alternative hypothesis that frequent exercise reduces susceptibility to catching a cold. And suppose that people who take vitamin C supplements are more likely to engage in regular exercise. If both of these hypotheses are true, then the prediction that vitamin C supplementers experience fewer colds than people who do not supplement would be true but not because the original hypothesis (vitamin C reduces the risk of colds) is true. Instead, people who take vitamin C supplements experience fewer colds because they are also more likely to exercise, and it is exercise that reduces cold susceptibility.

A hypothesis that seems to be true because it has not been rejected by an initial test may be rejected later because of a different test. This is what happened to the hypothesis that vitamin *C* consumption reduces susceptibility to colds. The argument for the power of vitamin *C* was popularized in 1970 by Nobel Prize–winning chemist Linus Pauling. Pauling based his assertion—that large doses of vitamin *C* reduce the incidence of colds by as much as 45%—on the results of a few studies that had been published between the 1930s and 1970s. However, repeated, careful tests of this hypothesis have since failed to support it. In many of the studies Pauling cited, it appears that alternative hypotheses explain the difference in cold incidence between vitamin *C* supplementers and nonsupplementers. Today, most health scientists agree that the hypothesis that vitamin *C* prevents colds has been convincingly falsified.



According to this flowchart, scientists should consider alternative hypotheses even if their hypothesis is supported by their research. Explain why this is the case.



**FIGURE 1.3 The scientific method.** Tests of hypotheses follow a logical path. This flowchart illustrates the process of deduction as practiced by scientists. The example of the vitamin C hypothesis also highlights a challenge of communicating scientific information. You can see why the belief that vitamin C prevents colds is so widespread. If you don't know that scientific knowledge relies on rejecting incorrect ideas, a book by a Nobel Prize–winning scientist may seem like the last word on the benefits of vitamin C. It took many years of careful research to show that this "last word" was, in fact, wrong.

### **1.2** Hypothesis Testing

The previous discussion may seem discouraging: How can scientists determine the truth of any hypothesis when there is always a chance that the hypothesis could be falsified? Even if one of the hypotheses about cold prevention is supported, does the difficulty of eliminating alternative hypotheses mean that we will never know which approach is truly best? The answer is yes—and no.

Hypotheses cannot be proven absolutely true; it is always possible that the true cause of a phenomenon may be found in a hypothesis that has not yet been tested. However, in a practical sense, a hypothesis can be proven beyond a reasonable doubt. That is, when one hypothesis has not been disproven through repeated testing and all reasonable alternative hypotheses have been eliminated, scientists accept that the well-supported hypothesis is, in a practical sense, true. *Truth* in science can therefore be defined as *what we know and understand based on all currently available information.* But scientists always leave open the possibility that what seems true now may someday be proven false.

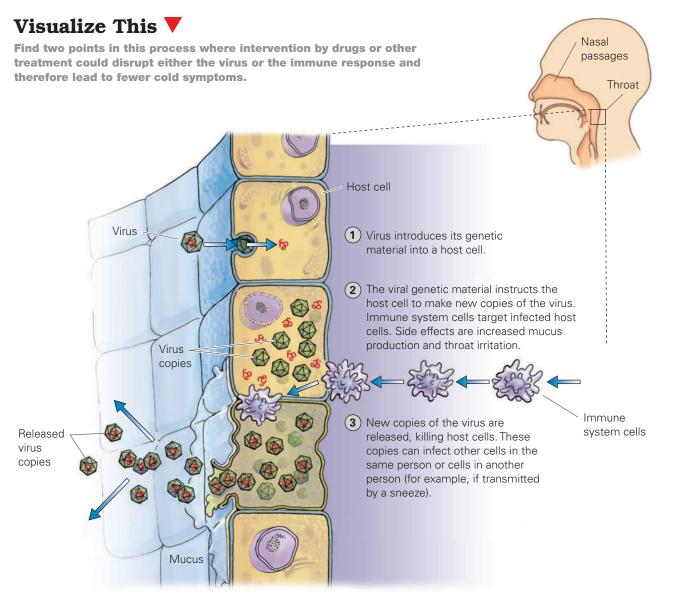
An effective way to test many hypotheses is through rigorous scientific experiments. Experimentation has enabled scientists to prove beyond a reasonable doubt that the common cold is caused by a virus. A virus is a microscopic entity with a simple structure—it typically contains a short strand of genetic material and a few proteins encased in a relatively tough protein shell and sometimes surrounded by a membrane. A virus must infect a cell to reproduce. Of the over 200 types of viruses that are known to cause the common cold, most infect the cells in our noses and throats. The sneezing, coughing, congestion, and sore throat of a cold appear to result from the body's protective response—established by our immune system—to a viral invasion (**FIGURE 1.4**).

As you may know, if we survive a viral infection, we are unlikely to experience a recurrence of the disease the virus causes. For example, it is extremely rare to suffer from chicken pox twice because one exposure to the chicken pox virus (through either infection or vaccination) usually provides lifelong immunity to future infection. The huge variety of cold viruses makes immunity to the common cold—and the development of a vaccine to prevent it—very improbable. Scientists thus focus their experimental research about common colds on methods of prevention and treatment.

### **The Experimental Method**

**Experiments** are sets of actions or observations designed to test specific hypotheses. Generally, an experiment allows a scientist to control the conditions that may affect the subject of study. Manipulating the environment allows a scientist to eliminate some alternative hypotheses that may explain the result.

Experimentation in science is analogous to what a mechanic does when diagnosing a car problem. There are many reasons why a car engine might not start. If a mechanic begins by tinkering with numerous parts to apply all possible fixes before restarting the car, she will not know what exactly caused the problem (and will have an unhappy customer who is charged for unnecessary parts and labor). Instead, a mechanic begins by testing the battery for



**FIGURE 1.4 A cold-causing virus.** A rhinovirus causes illness by invading nose and throat cells and using them as "factories" to make virus copies. Cold symptoms result from immune system attempts to eliminate the virus.

**FIGURE 1.5 Testing hypotheses through observation.** The fossil record provides a source of data to test hypotheses about evolutionary history.

power; if the battery is charged, then she checks the starter motor; if the car still doesn't start, she looks over the fuel pump; and she continues in this manner until identifying the problem. Likewise, a scientist systematically attempts to eliminate hypotheses that do not explain a particular phenomenon.

Not all scientific hypotheses can be tested through experimentation. For instance, hypotheses about how life on Earth originated or the cause of dinosaur extinction are usually not testable in this way. These hypotheses are instead tested using careful observation of the natural world. For instance, the examination of fossils and other geological evidence allows scientists to test hypotheses regarding the extinction of the dinosaurs (**FIGURE 1.5**).

